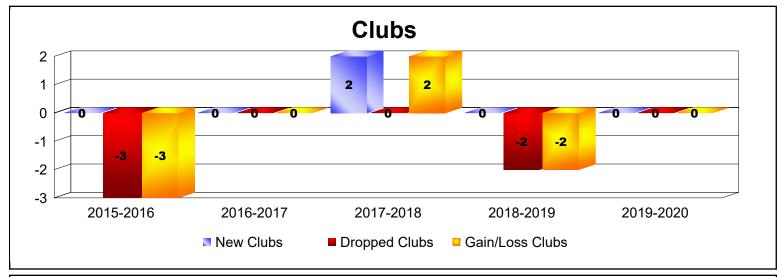
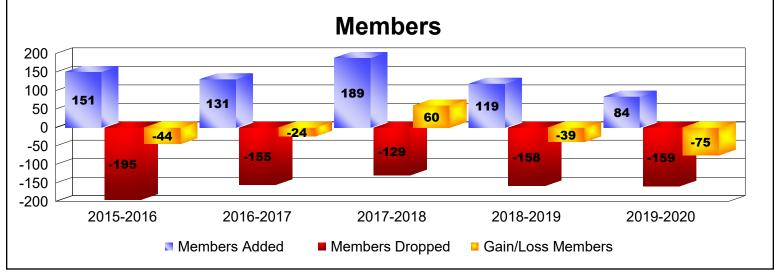
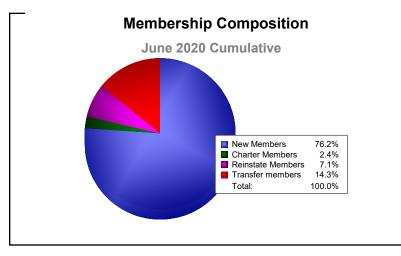
District 12 O

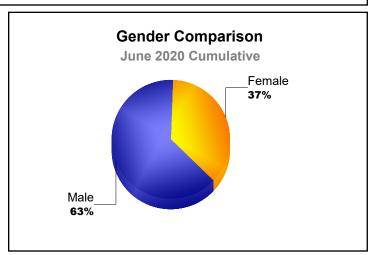
As of June 2020 Cumulative

| Year | New Clubs | Dropped Clubs | Gain/ Loss Clubs | New Members | Charter Members | Reinstate Members | Transfer Members | Total Member Added | Total Members Dropped | Gain/ Loss Members |
|-----------|--------------|------------------|------------------------|----------------|--------------------|----------------------|---------------------|--------------------------|-----------------------------|--------------------------|
| 2015-2016 | 0 | -3 | -3 | 126 | 0 | 11 | 14 | 151 | -195 | -44 |
| 2016-2017 | 0 | 0 | 0 | 113 | 2 | 10 | 6 | 131 | -155 | -24 |
| 2017-2018 | 2 | 0 | 2 | 126 | 51 | 6 | 6 | 189 | -129 | 60 |
| 2018-2019 | 0 | -2 | -2 | 102 | 7 | 2 | 8 | 119 | -158 | -39 |
| 2019-2020 | 0 | 0 | 0 | 64 | 2 | 6 | 12 | 84 | -159 | -75 |
| Average | 0 | -1 | -1 | 106 | 12 | 7 | 9 | 135 | -159 | -24 |









MBR0065 Page 1 of 1 7/7/2020 3:49:03AM